

# Important Notices and Disclaimer



#### **Investor Presentation**

This investor presentation is dated 20 November 2024 and has been prepared by Westgold Resources Limited (ASX: WGX, TSX:WGX, OTCQX: WGXRF) (**Westgold**) based on information available to it at the time of preparing this presentation. No representation or warranty, express or implied, is made as to the fairness, accuracy, completeness or correctness of the information, opinions and conclusions contained in this presentation.

To the maximum extent permitted by law, none of Westgold, its directors, employees or agents, advisers, nor any other person, accepts any liability, including, without limitation, any liability arising from fault or negligence on the part of any of them or any other person, for any loss arising from the use of this presentation or its contents or otherwise arising in connection with it.

#### Not an Offer

This presentation is not an offer, invitation, solicitation or other recommendation with respect to the subscription for, purchase or sale of any security, and neither this presentation nor anything in it shall form the basis of any contract or commitment whatsoever.

This presentation has been prepared for publication in Australia and may not be released to US wire services or distributed in the United States. This presentation does not constitute an offer to sell, or a solicitation of an offer to buy, securities in the United States or any other jurisdiction. Any securities described in this presentation have not been, and will not be, registered under the US Securities Act of 1933 and may not be offered or sold in the United States except in transactions registered under the US Securities Act or exempt from, or not subject to, the registration of the US Securities Act and applicable US state securities laws.

#### **Summary Information**

By reviewing or retaining these materials, or attending or participating in this presentation, you acknowledge and represent that you have read, understood and accepted the terms of this "Important Notices and Disclaimer". This presentation contains summary information about Westgold and its activities current only at the date of this presentation. This presentation is for information purposes only. The information in the presentation is of a general nature only and does not purport to be complete. This presentation should be read in conjunction with Westgold's periodic and continuous disclosure announcements lodged with the Australian Securities Exchange (ASX), which are available at www.asx.com.au and on Westgold's website at www.westgold.com.au, and in Canada under Westgold's profile on SEDAR+ at www.sedarplus.ca. Certain information in this presentation may have been obtained from research, surveys or studies conducted by third parties, including industry or general publications. Neither Westgold nor its representatives have independently verified any such information sourced from third parties or industry or general publications.

#### **Not Investment Advice**

This presentation does not constitute in any way an offer or invitation to subscribe for securities in Westgold pursuant to the Corporations Act 2001 (Cth). This presentation does not constitute investment advice and has been prepared by Westgold without taking into account the recipient's investment objectives, financial circumstances or particular needs. Each recipient must make his/her own independent assessment and investigation of Westgold and its business and assets when deciding if an investment is appropriate and should not rely on any statement or the adequacy and accuracy of any information. This presentation is in summary form and does not purpose to be exhaustive. Westgold makes no representation or warranty (either expressed or implied) as to the accuracy, reliability or completeness of the information in this presentation. Westgold and its respective directors, employees, agents and consultants shall have no liability (including liability to any person by reason of negligence or negligent misstatement) for any statements, opinions, information or matters (express or implied) arising out of, contained in or derived from, or for any omissions from the presentation, except liability under statute that cannot be excluded.

#### Forward-looking Statements

This document contains "forward-looking information" and "forward-looking statements" which are based on the assumptions, estimates, analysis and opinions of management made in light of its experience and its perception of trends, current conditions and expected developments, as well as other factors that management of Westgold believes to be relevant and reasonable in the circumstances at the date that such statements are made, but which may prove to be incorrect. Forward-looking statements include statements that are predictive in nature, depend upon or refer to future events or conditions, or include words such as 'expects', 'anticipates', 'plans', 'believes', 'estimates', 'seeks', 'intends', 'targets', 'projects', 'forecasts', or negative versions thereof and other similar expressions, or future or conditional verbs such as 'may', 'will', 'should', 'would' and 'could'. Although management believes that the assumptions made by Westgold and the expectations represented by such information are reasonable, there can be no assurance that the forward-looking information will prove to be accurate. Forward-looking information involves known and unknown risks, uncertainties, and other factors which may cause the actual results, performance or achievements of Westgold to be materially different from any anticipated future results, performance or achievements expressed or implied by such forward-looking information. Such factors include, among others, the actual market price of gold, the actual results of current exploration, the actual results of future exploration, changes in project parameters as plans continue to be evaluated, changes in laws, regulations and practices, the geopolitical, economic, permitting and legal climate that Westgold operates in, as well as those factors disclosed in Westgold's publicly filed documents. Westgold believes that the assumptions and expectations reflected in the forward-looking information are reasonable. Readers should not place undue reliance on forward-looking information. Westgold does not undertake to update any forwardlooking information, except in accordance with applicable securities laws.

# Important Notices and Disclaimer



#### **Historical Information**

Information about the past performance of Westgold contained in this presentation is given for illustrative purposes only and cannot be relied upon as an indicator of (and provides no guidance as to) future performance, including future share price performance of Westgold. Any such historical information is not represented as being, and is not, indicative of Westgold's view on its future financial condition and/or performance, nor the future financial condition and/or performance of the merged group.

#### **Ore Reserves and Mineral Resources**

This presentation refers to Westgold having a combined Ore Reserve and Mineral Resource estimate of 13.2Moz and 3.3Moz (respectively) and refers to the individual Ore Reserve (or Mineral Reserve) and Mineral Resource estimate of Westgold.

The information in this presentation that relates to the Ore Reserves and Mineral Resources of Westgold has been extracted from the ASX announcement titled "Westgold 2024 Mineral Resources and Ore Reserves" released to the ASX on 16 September 2024 and available at www.asx.com.au. The Company confirms that it has since published updates to its Starlight Mineral Resource (Refer ASX Release "Starlight Mineral Resource Grows by 91%" of 13 November 2024); and its Bluebird-South Junction Mineral Resource (Refer ASX Release "Bluebird-South Junction Mineral Resource Grows to 1.4Moz" of 18 November 2024.) The Company advises that its Mineral Resource Statement as published on 16 September 2024 has not been updated to reflect the growth in the Mineral Resource Estimate for Starlight, nor for Bluebird-South Junction.

This presentation contains references to estimates of Mineral Resources and Ore Reserves. The estimation of Mineral Resources is inherently uncertain and involves subjective judgments about many relevant factors. Mineral Resources that are not Ore Reserves do not have demonstrated economic viability. The accuracy of any such estimates is a function of the quantity and quality of available data, and of the assumptions made and judgments used in engineering and geological interpretation, which may prove to be unreliable and depend, to a certain extent, upon the analysis of drilling results and statistical inferences that may ultimately prove to be inaccurate. Mineral Resource estimates may require re-estimation based on, among other things: (i) fluctuations in the price of gold; (ii) results of drilling; (iii) results of metallurgical testing, process and other studies; (iv) changes to proposed mine plans; (v) the evaluation of mine plans subsequent to the date of any estimates; and (vi) the possible failure to receive required permits, approvals and licenses.

The information in this presentation that relates to Westgold's Exploration results and Mineral Resource Estimates is compiled by Westgold technical employees and contractors under the supervision of Mr. Jake Russell B.Sc. (Hons), who is a member of the Australian Institute of Geoscientists and who has verified, reviewed and approved such information. Mr Russell is a full-time employee of Westgold and has sufficient experience which is relevant to the styles of mineralisation and types of deposit under consideration and to the activities which he is undertaking to qualify as a Competent Person as defined in the Joint Ore Reserves Committee's 2012 Australasian Code for Reporting of Mineral Resources and Ore Reserves (JORC Code) and as a Qualified Person as defined in the CIM Guidelines and NI 43-101. Mr. Russell is a full-time employee as General Manager – Technical Services of Westgold and, accordingly, is not independent for purposes of NI 43-101. Mr Russell consents to and approves of the inclusion in this presentation of the matters based on his information in the form and context in which it appears. Mr Russell is eligible to participate in short and long-term incentive plans of Westgold.

The information in this presentation that relates to Westgold's Ore Reserve is based on information compiled by Mr. Leigh Devlin B.Eng. FAusIMM and who has verified, reviewed and approved such information. Mr. Devlin has sufficient experience which is relevant to the styles of mineralisation and types of deposit under consideration and to the activities which they are undertaking to qualify as a Competent Person as defined in the JORC Code and as a Qualified Person as defined in the CIM Guidelines and NI 43-101. Mr. Devlin is full-time senior executive of Westgold and, accordingly, is not independent for purposes of NI 43-101. Mr. Devlin consents to and approves of the inclusion in this presentation of the matters based on his information in the form and context in which it appears. Mr. Devlin is a full-time senior executive of Westgold and is eligible to and may participate in short-term and long-term incentive plans of Westgold as disclosed in its annual reports and disclosure documents.

#### JORC Code

It is a requirement of the ASX Listing Rules that the reporting of Ore Reserves and Mineral Resources in Australia comply with the JORC Code. Investors outside Australia should note that while Ore Reserve and Mineral Resource estimates of Westgold in this presentation comply with the JORC Code (such JORC Code-compliant Ore Reserves and Mineral Resources being "Ore Reserves" and "Mineral Resources" respectively), they may not comply with the relevant guidelines in other countries. The following NI 43-101 technical reports support the Ore Reserves and Mineral Resources contained in this presentation and were filed on SEDAR+ on 31 October 2024:

- NI 43-101 Technical Report, Cue Gold Operations, Murchison Goldfields, Western Australia;
- NI 43-101 Technical Report, Fortnum Gold Operations, Bryah Goldfields, Western Australia;
- NI 43-101 Technical Report, Beta Hunt Operations, Eastern Goldfields, Western Australia; and
- NI 43-101 Technical Report, Higginsville Gold Operations, Eastern Goldfields, Western Australia.

Reference should be made to the full text of the technical reports for the assumptions, qualifications and limitations relating thereto.

#### **Investment Risk**

As noted, an investment in shares in Westgold is subject to investment and other known and unknown risks, some of which are beyond the control of Westgold. Westgold does not guarantee any particular rate of return or the performance of Westgold, nor does it guarantee the repayment of capital from Westgold or any particular tax treatment. Prospective investors should have regard to the risks outlined in this presentation when making their investment decision and should make their own enquires and investigations regarding all information in this presentation, including but not limited to the assumptions, uncertainties and contingencies which may affect future operations of Westgold and the impact that different future outcomes may have on Westgold. These risks, together with other general risks applicable to all investments in listed securities not specifically referred to, may affect the value of shares in Westgold in the future. There is no guarantee that the Westgold shares will make a return on the capital invested, that dividends will be paid on the Westgold shares or that there will be an increase in the value of the Westgold shares in the future. Accordingly, an investment in Westgold should be considered highly speculative and potential investors should consult their professional advisers before deciding whether to subscribe for Westgold shares.

#### **Effect of Rounding**

A number of figures, amounts, percentages, estimates and calculations of value in this presentation are subject to the effect of rounding. The actual calculation of these figures may differ from the figures set out in this presentation.

## **Corporate Snapshot**

Share Price
A\$2.71 (18 Nov 2024)

Shares Outstanding
943.1m

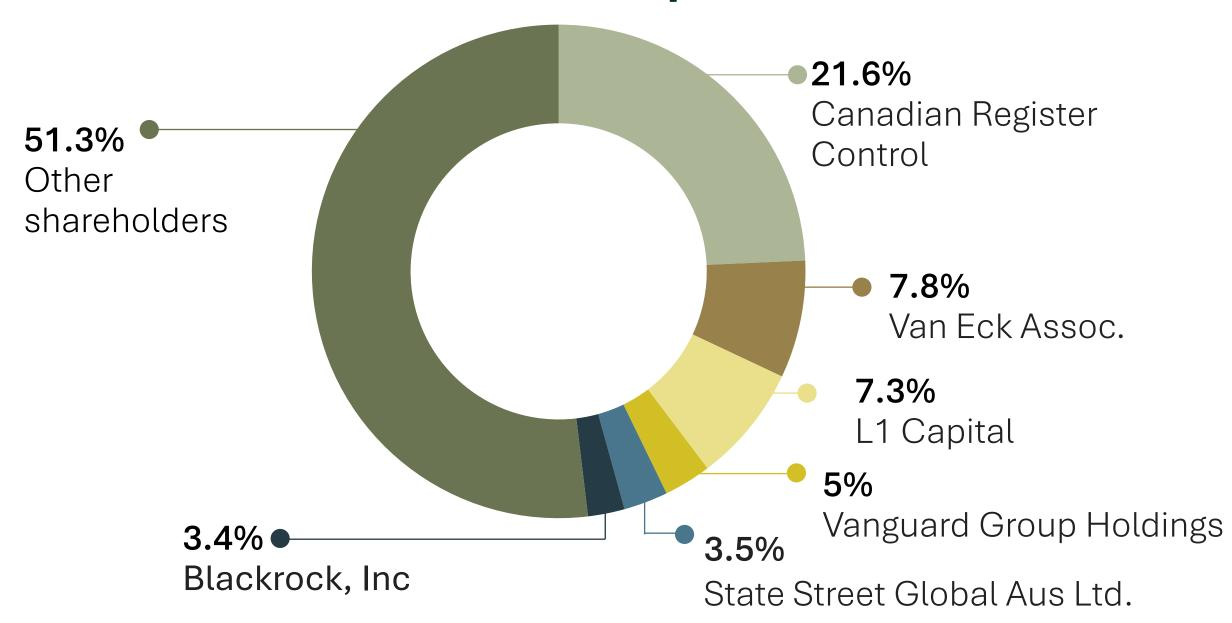
Market Capitalisation<sup>[1]</sup>
~A\$2.6Bn

Enterprise Value<sup>[1]</sup>

~A\$2.5Bn



## **Shareholder composition** [5]





#### **Broker cover**

Broker	Analyst
Macquarie	Andrew Bowler
Canaccord Genuity	Tim Mccormack
Argonaut	Hayden Bairstow
Petra Capital	David Brennan
Euroz Hartleys	Kyle De Souza
RBC	Alex Barkley
Ord Minnett	Paul Kaner

- 1. Based on closing price of A\$2.71 /share on 18 November 2024 and 943.1m shares outstanding.
- 2. Westgold cash and equivalents based on Westgold cash and liquids position of A\$103M as at 30 September 2024.
- 3. \$50M of \$300M Corporate Facility drawn in Q2, FY24 refer to ASX Release "Unaudited Interim Condensed Financial Report Q1 FY2025" dated 15 November 2024.
- . Refer to ASX release "2024 Ore Reserves and Mineral Resources" of 16 September 2024.
- 5. As at 7 November 2024.

# rsonal use

# Westgold in FY25



## The "challenger" brand in the Australian gold sector



An established, top 5 ASX / top 10 TSX gold producer with ~**A\$2.6Bn** market cap<sup>[1]</sup>



**Unhedged** gold producer – offering investors full exposure to gold price escalation



Established portfolio of producing mines and extensive landholding across two of Australia's most prolific gold fields.



An ASX200 company with potential for additional index inclusion across ASX, TSX and OTCQX and a clear aim to become an ASX100 company



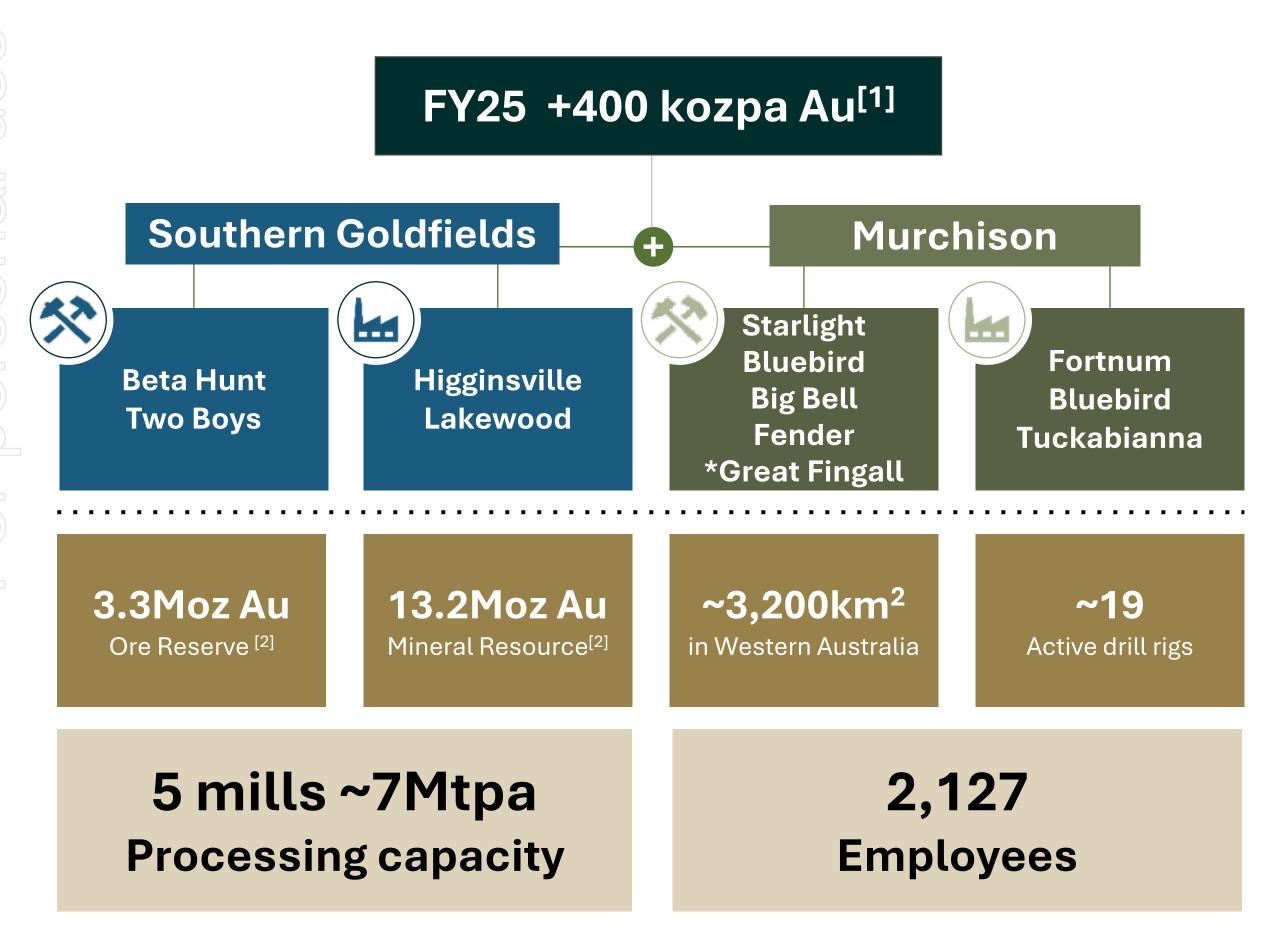
Robust balance sheet/
Profitable operations
continues to enable selffunded growth

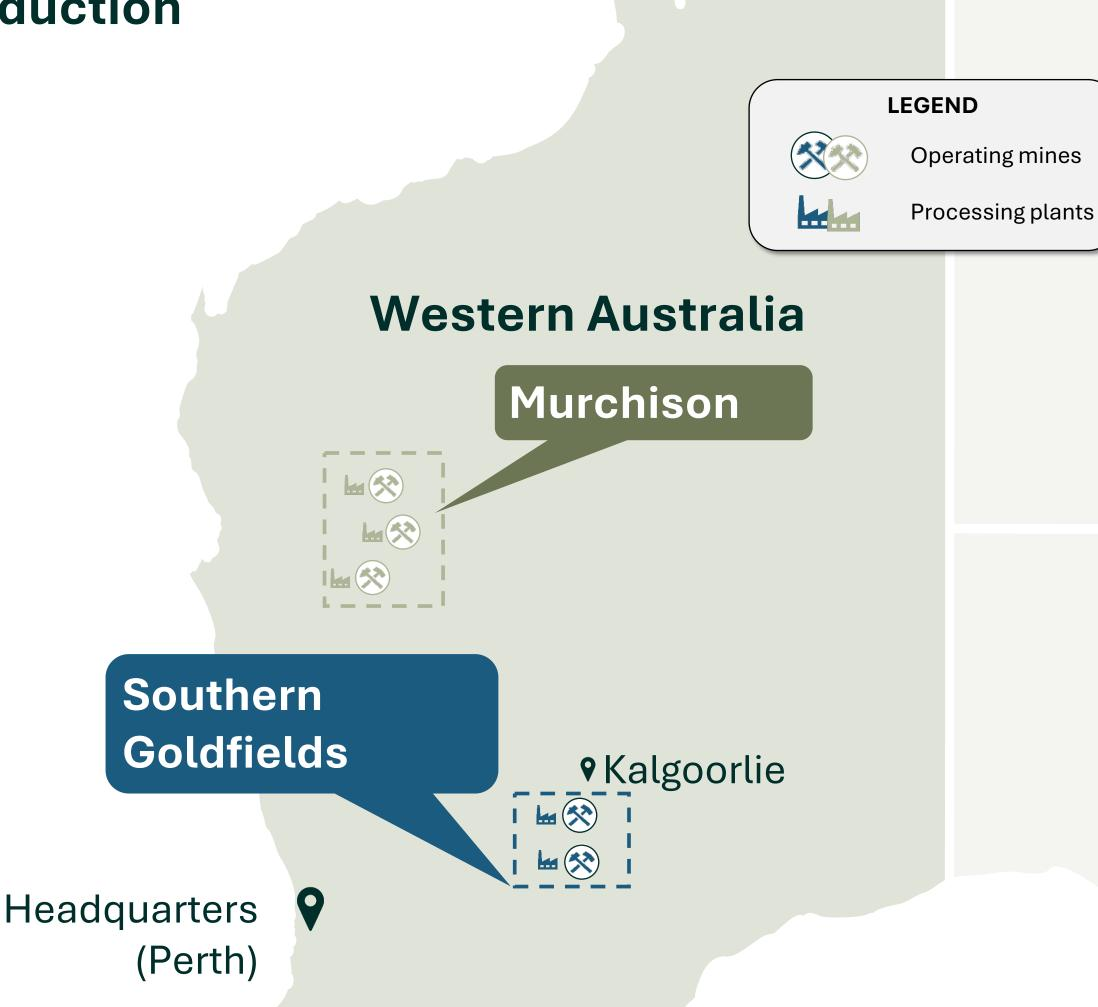


Highly experienced Board of directors and management team with shared vision

## A Portfolio That Can Deliver Growth

Two strategic WA footprints – fully unhedged gold production





<sup>\*</sup> Great Fingall Mine in Development

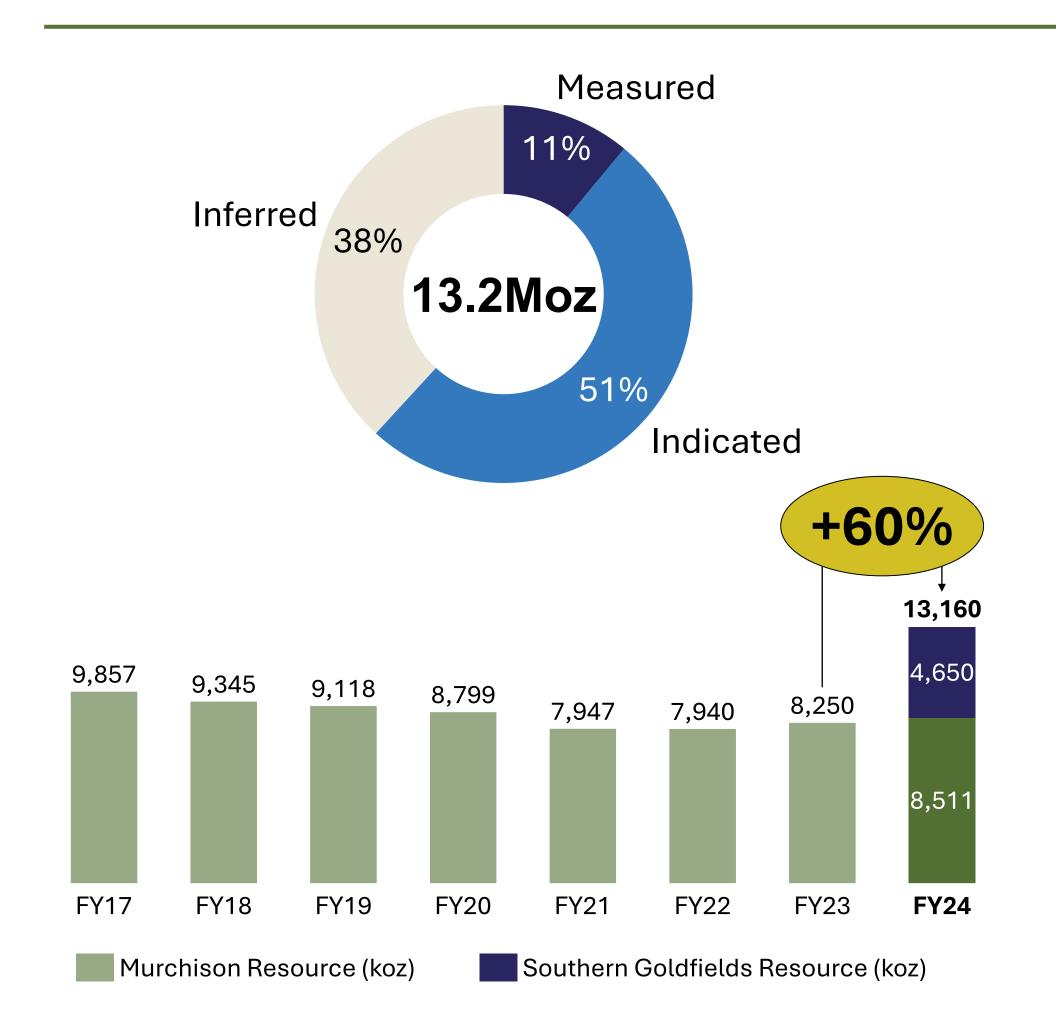
<sup>1.</sup> Refer to ASX Release "Production Guidance Lifts to 400 – 420koz" of 16 September 2024.

<sup>2.</sup> Refer to ASX release "2024 Ore Reserves and Mineral Resources" of 16 September 2024. See appendices for breakdown of Measured, Indicated and Inferred material.

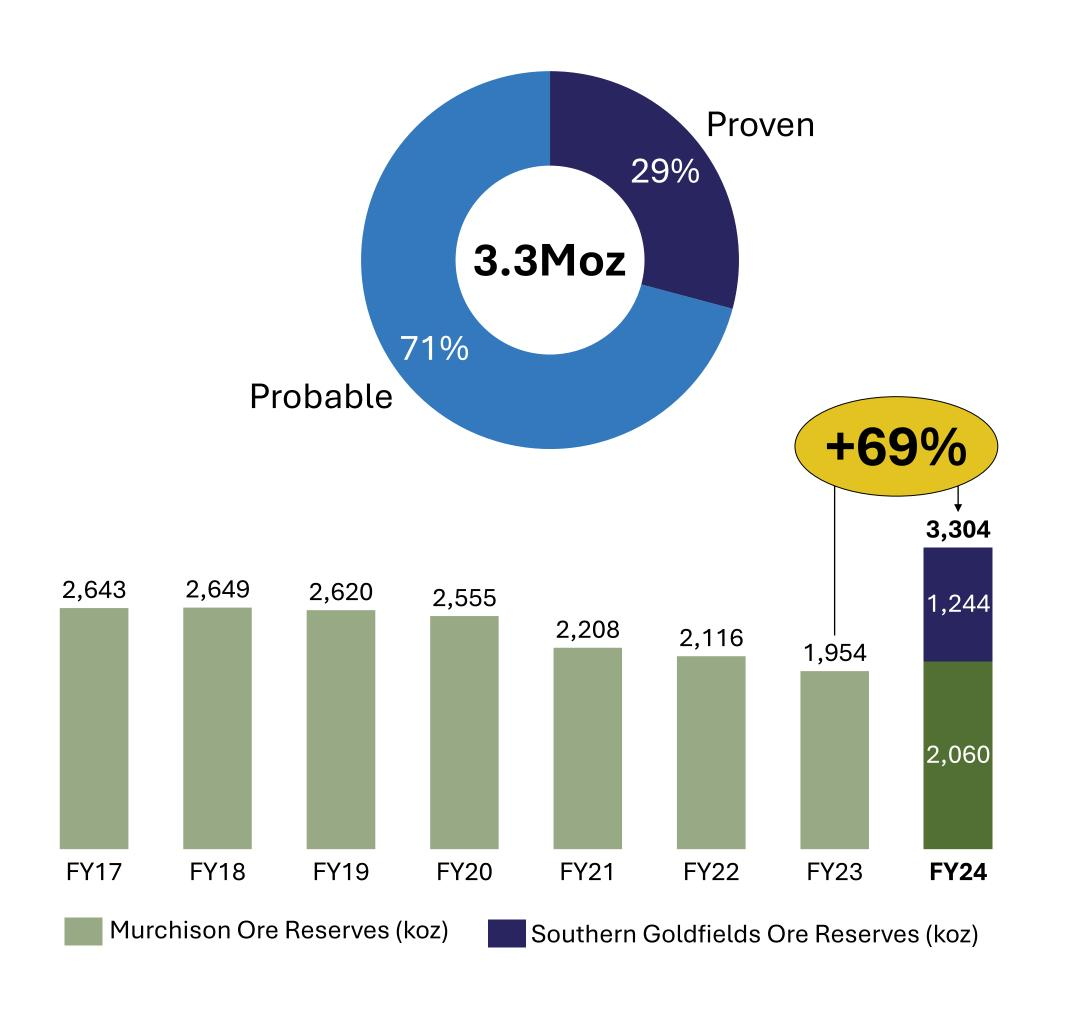
# **Growing Reserves and Resources**<sup>1</sup>



#### **Mineral Resources**



#### **Ore Reserves**



# Owner Operators - Who Drill









~170 pieces of heavy UG equipment

16 diamond drill rigs

2,127 employees and contractors



## **\\(\)** WESTGOLD

## Larger mines feeding larger mills - reducing costs and increasing margin

#### In the Murchison



#### In the Southern Goldfields



#### **Bluebird-South Junction**

- Increase mine scale to >1.2Mtpa
- Reduce haulage from Cue
- Increase feed grade / margins

#### **Great Fingall**

- Decline development on track
- Production to commence in H2, FY25

#### **Beta Hunt**

- Expansion to >2Mtpa
- Define Fletcher Zone

#### Higginsville

- Expand processing scale
- Expedite drilling across extensive project pipeline

#### **Asset Review**



#### Right size the package

- Re-rank assets across 3,200km<sup>2</sup> land holdings
- Prioritise high value prospects with agile, owned & operated drill fleet

## The Engine Rooms for Growth





Bluebird – South Junction Mine Meekatharra (Murchison)



Great Fingall Mine Cue (Murchison)



Beta Hunt Mine Kambalda (Southern Goldfields)



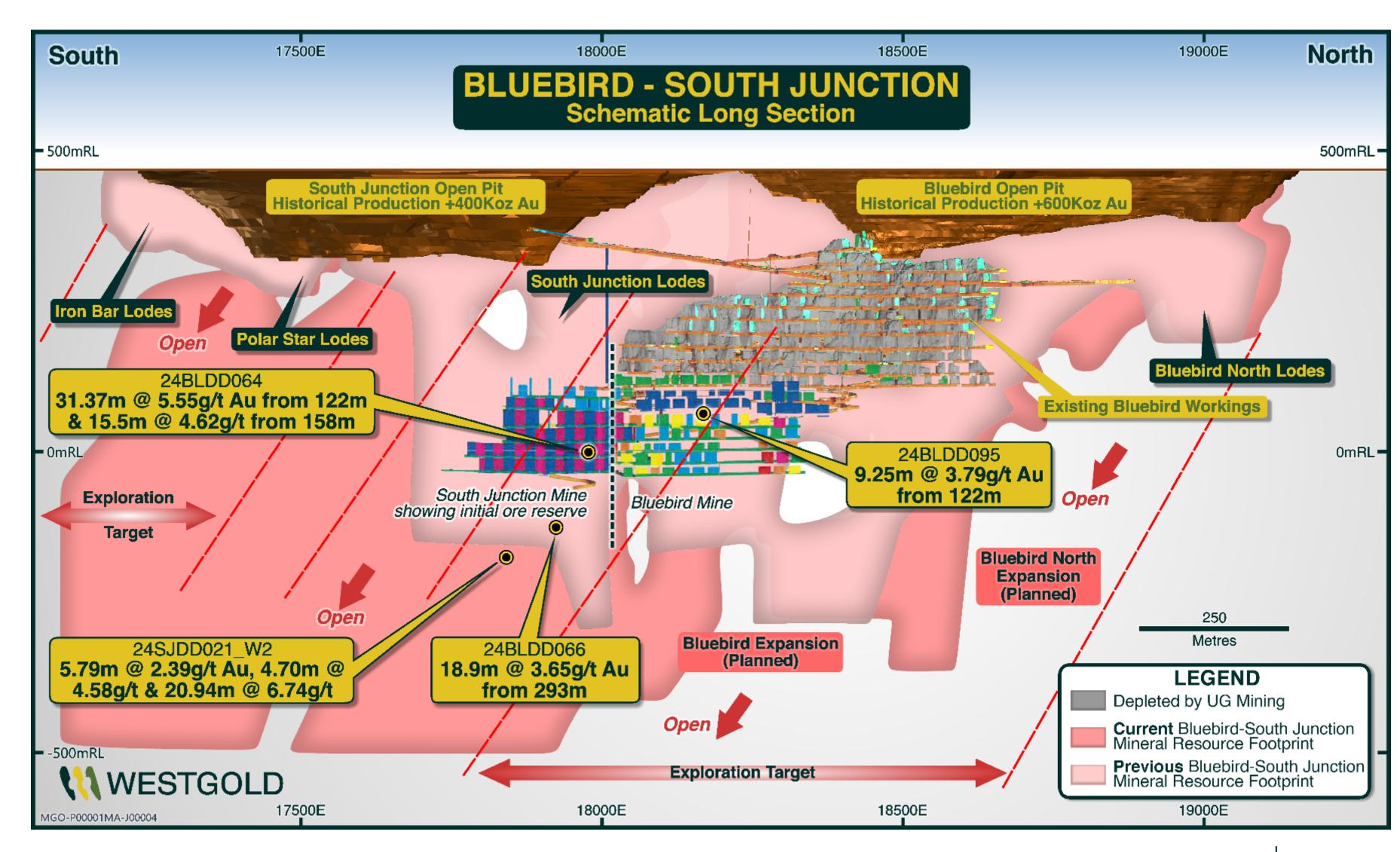
Higginsville Exploration Pipeline Higginsville (Southern Goldfields)



## Bluebird - South Junction

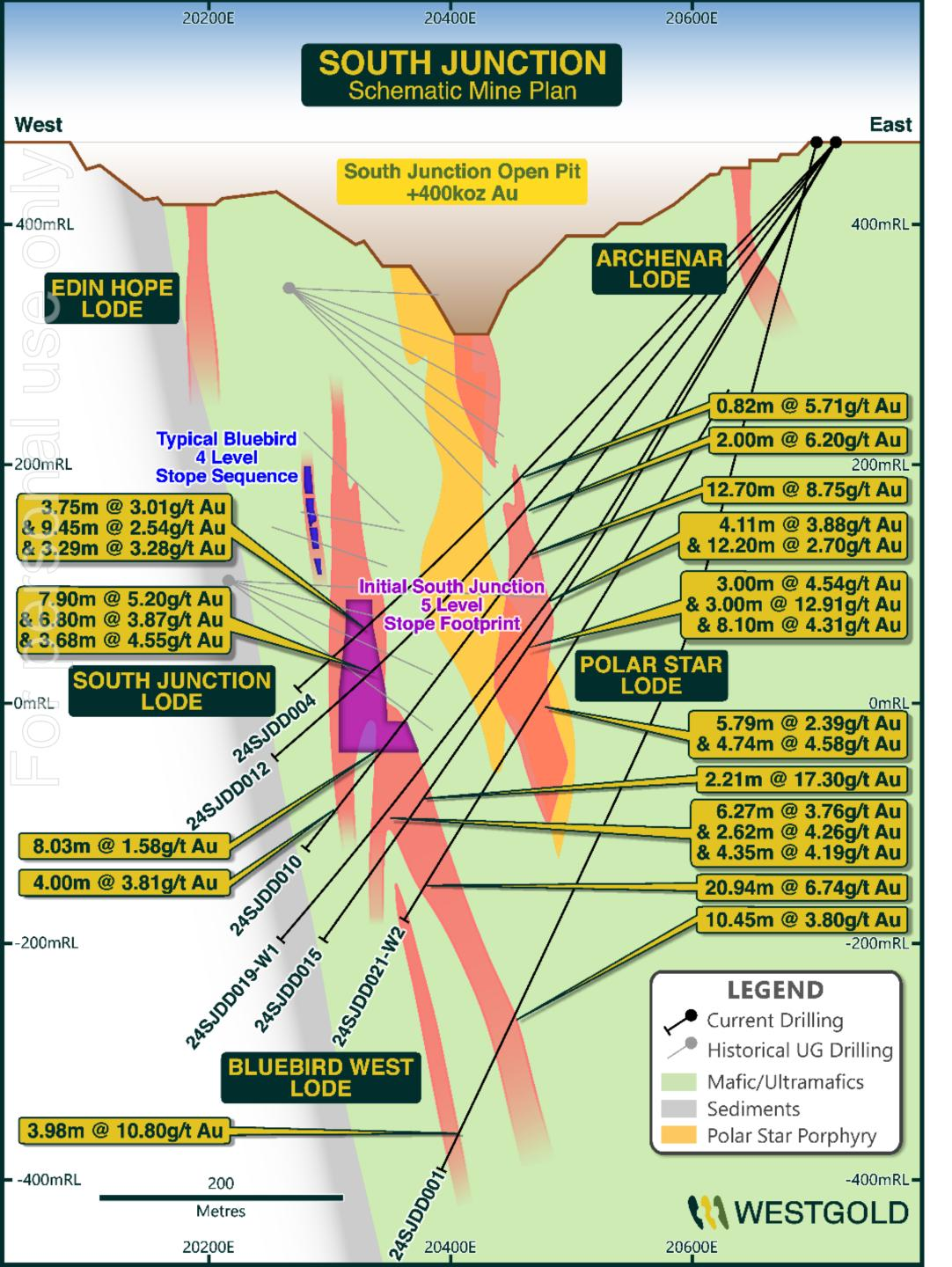
**WESTGOLD** 

- Key growth driver in the Murchison
- Bluebird South
   Junction Ore Reserve<sup>1</sup>
   increased to 3.0Mt @
   2.8g/t Au for 277koz
- Updated Mineral Resource Estimate<sup>2</sup> of 15Mt @ 2.9g/t Au for 1.4Moz
  - featuring a Measured and Indicated component of 8.7Mt @ 2.9g/t Au for 814koz.



<sup>1.</sup> Refer to ASX announcement "Westgold Declares Maiden South Junction Ore Reserve" – 14 August 2024.

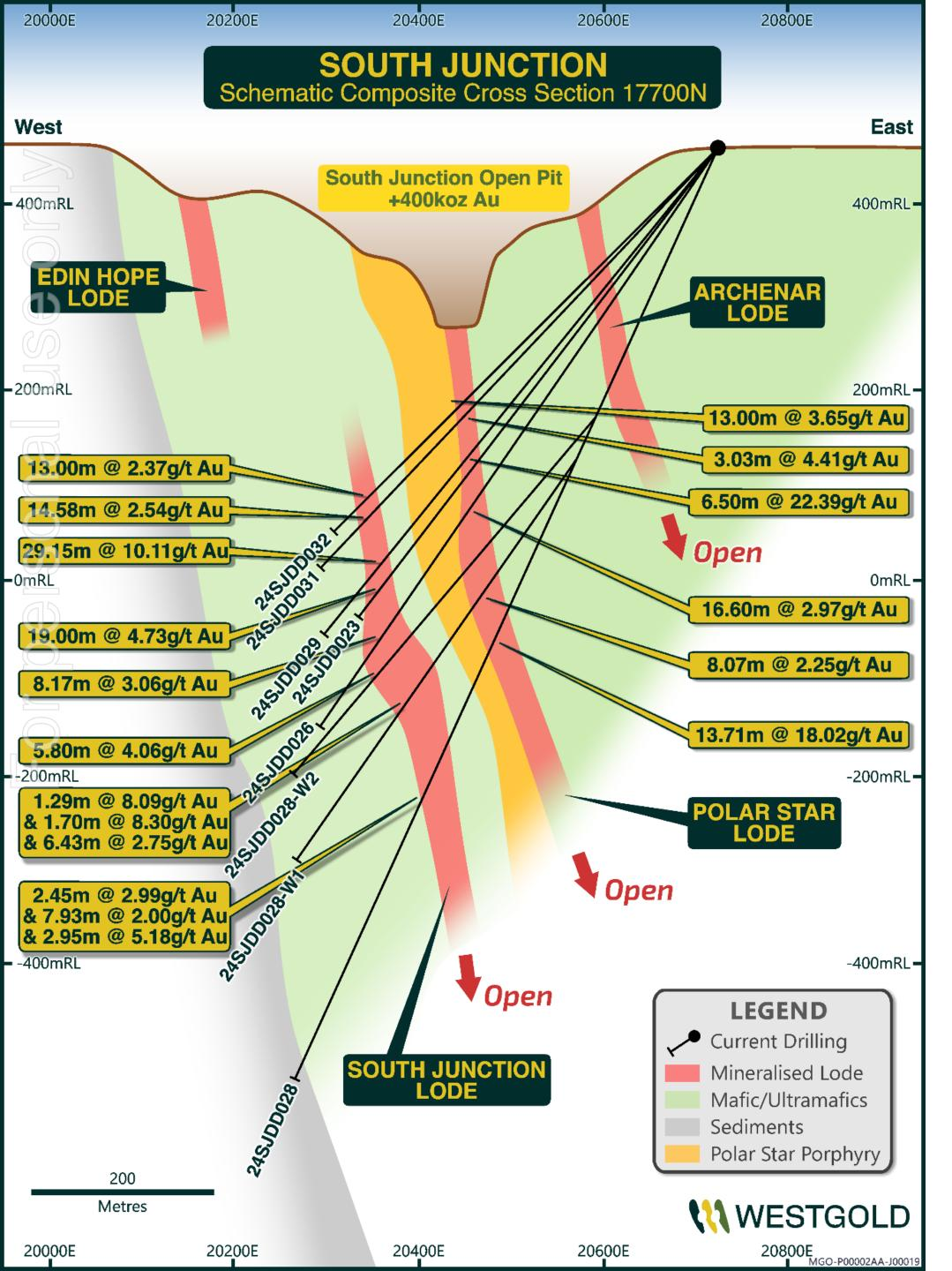
<sup>2.</sup> Refer to ASX announcement "Bluebird - South Junction Mineral Resource Grows to 1.4Moz" – 18 November 2024.





## South Junction ramping up

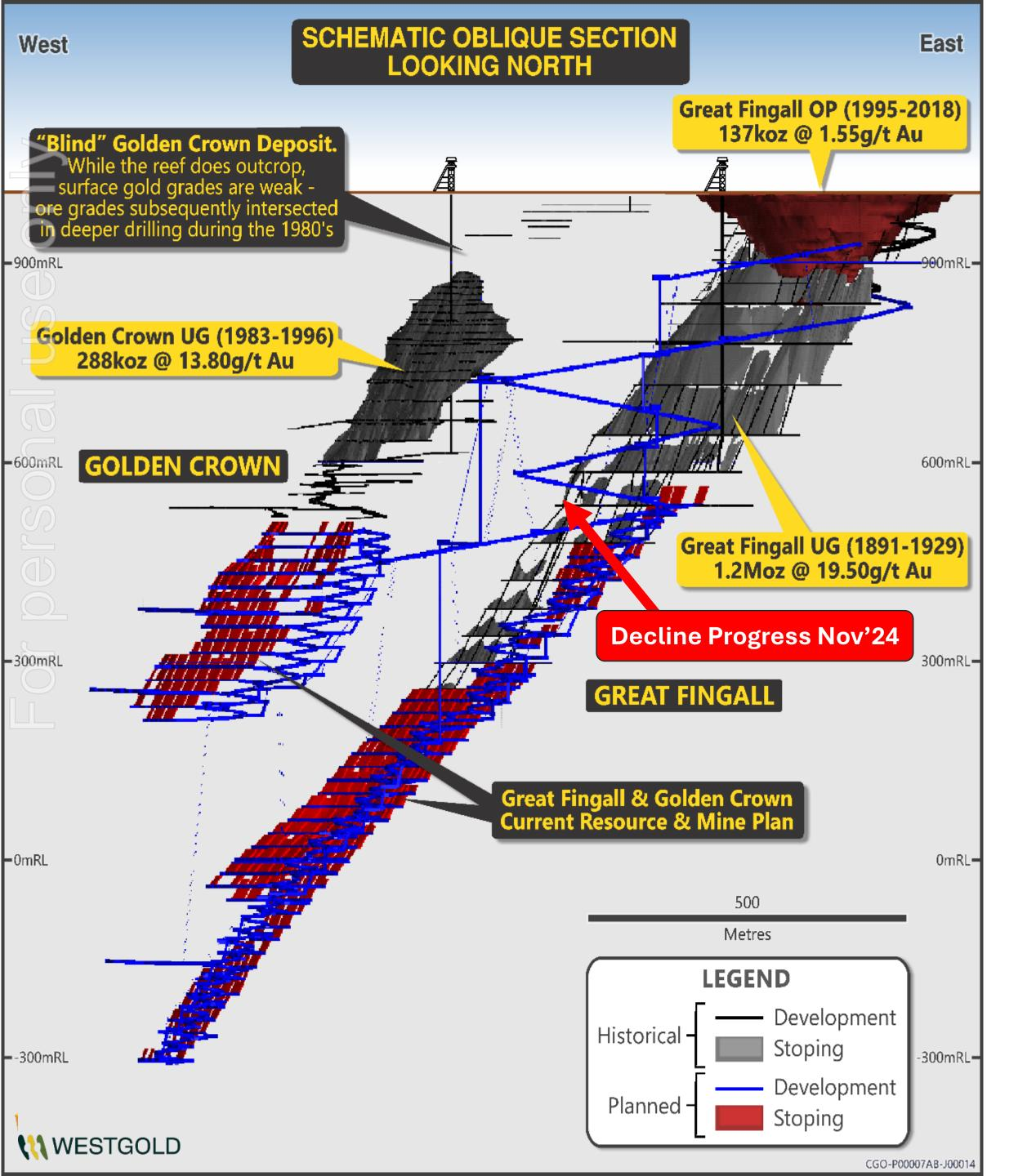
- First production in August 2024
- Width of the South Junction orebody enables a highly productive primary / secondary transverse stoping method
  - Will significantly increase production from the Bluebird – South Junction system
- Production rate of 1.2Mtpa from Bluebird-South Junction
  - Targeted from Q3, FY25
- A 2Moz system and growing
  - Historically produced +1Moz from open pits
  - Polar Star not in current Ore Reserve...





# Polar Star – the 3<sup>rd</sup> mining front

- Record Polar Star Lode drill intercept<sup>1</sup> of 13.71m @ 18.02g/t Au from 563.00m (incl 5.85m @ 36.37g/t Au from 567.00m) for 247 gram-metres in hole 24SJDD028
- Drilling continues, two surface and two underground drill rigs in operation
- Mining studies underway
- Updated Ore Reserve for Bluebird-South Junction due for release in H2, 2025.





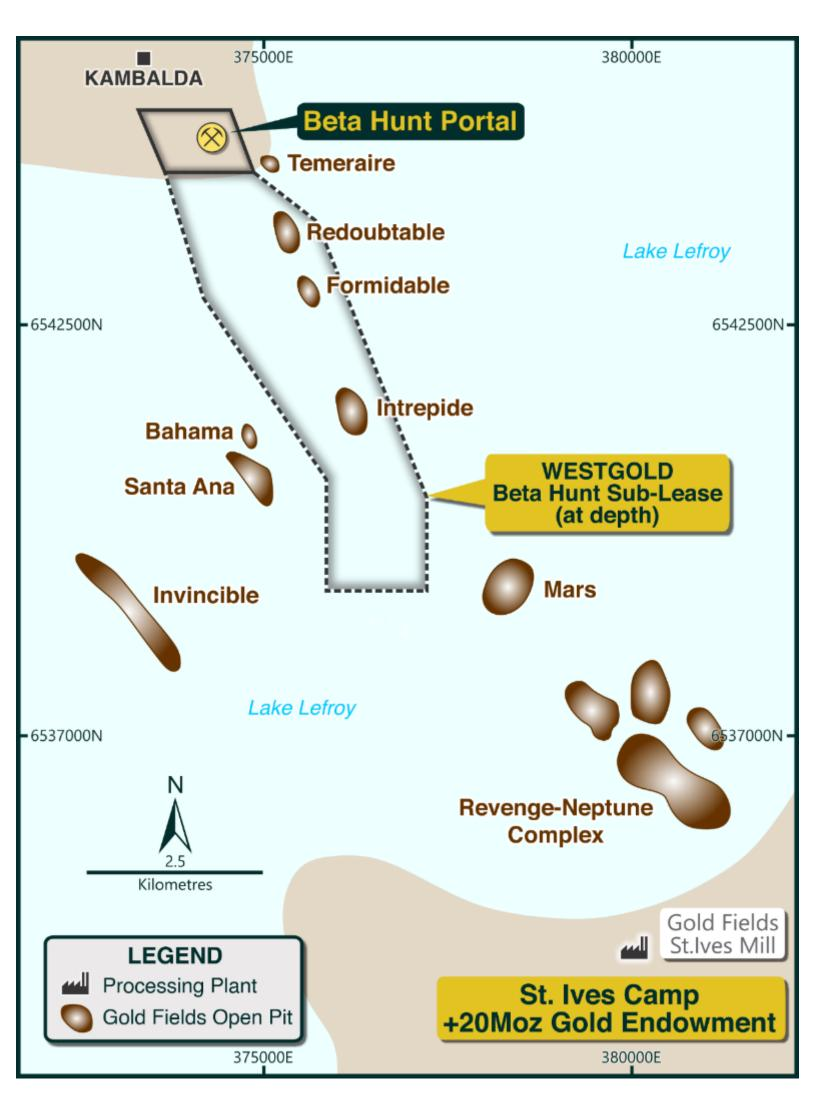
## Great Fingall - On Track

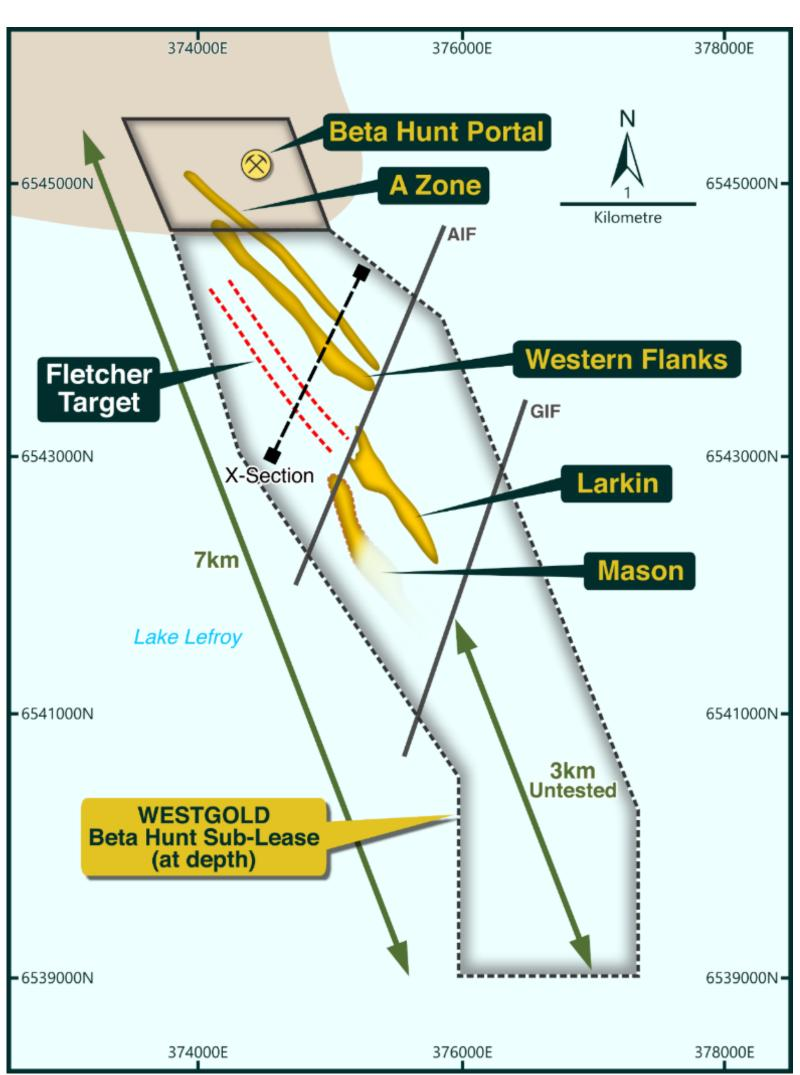
- Great Fingall Ore Reserve<sup>1</sup> of 1.9Mt @4.2g/t Au for 256koz / Golden Crown 230kt @4.52g/t for 33koz
- Great Fingall Mineral Resource Estimate<sup>1</sup> of 2.5Mt at 4.64g/t Au for 372koz / Golden Crown 1.28Mt
   @5.41g/t for 222koz
- Long-life, high-grade, high-margin underground mine
   > 45,000ozpa at steady state
- Decline development tracking three months ahead of original feasibility and LOM infrastructure progressing
- Drilling upper extensions to Golden Crown orebody potential additional early production opportunity
- Production expected to commence in H2, FY25.

<sup>1.</sup> Refer to ASX announcement "2024 Mineral Resource Estimate and Ore Reserves" 16 September 2024. See appendices for breakdown of Measured, Indicated and Inferred material.

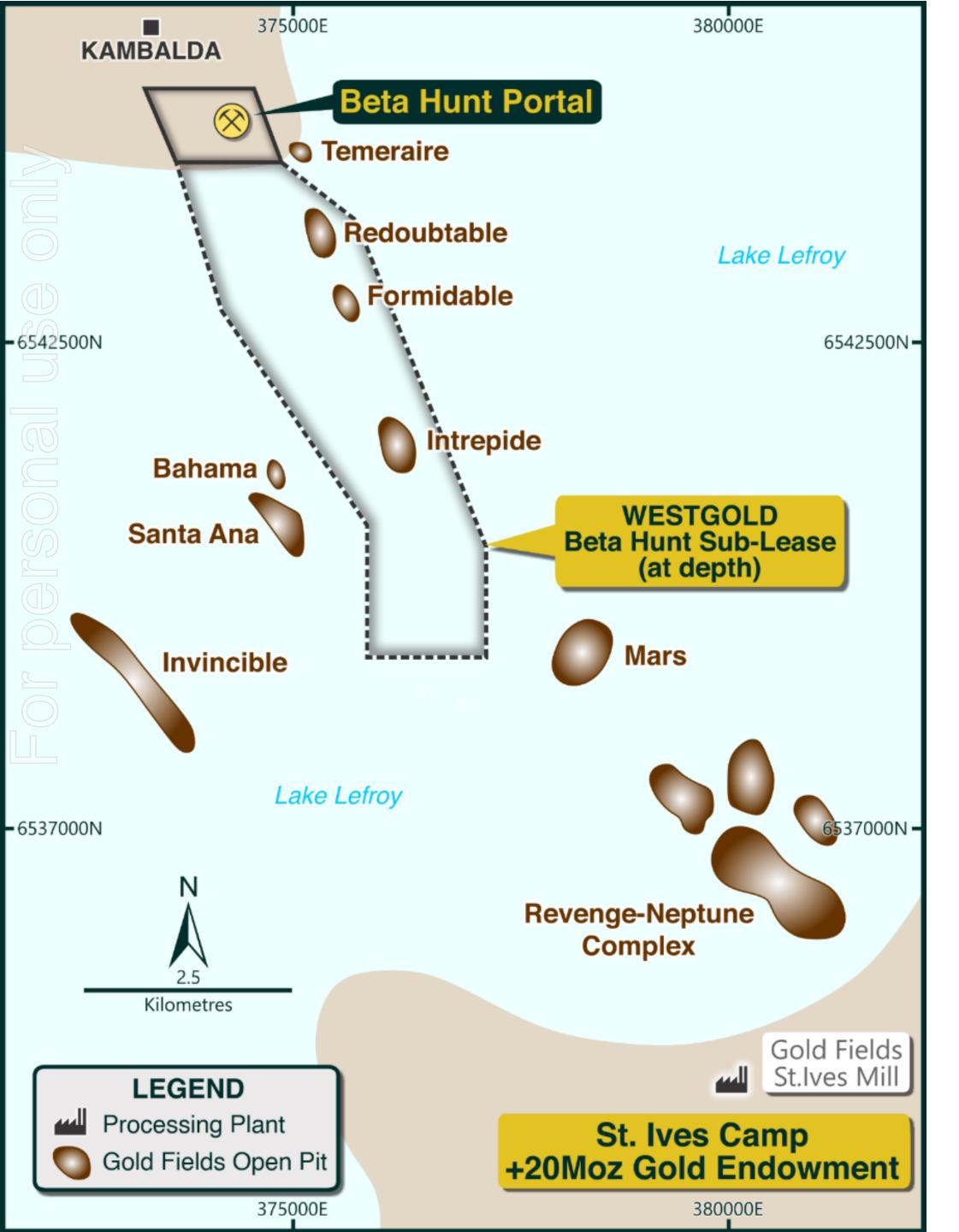
## Beta Hunt – A large, under-drilled gold deposit







- 7km footprint
  - Southern 3km largely untested
- 4 key orebodies discovered to date
  - Western Flanks the largest (~1.6Moz)<sup>1</sup>
- Orebodies offset along the Alpha Island Fault (AIF)
- Current Mineral Resources of 30.59Mt @ 2.7g/t Au for 2.65Moz<sup>1</sup>
- Current Ore Reserve of 6.24Mt
   2.7g/t Au for 542Koz¹
- Drilling will open new mining fronts.





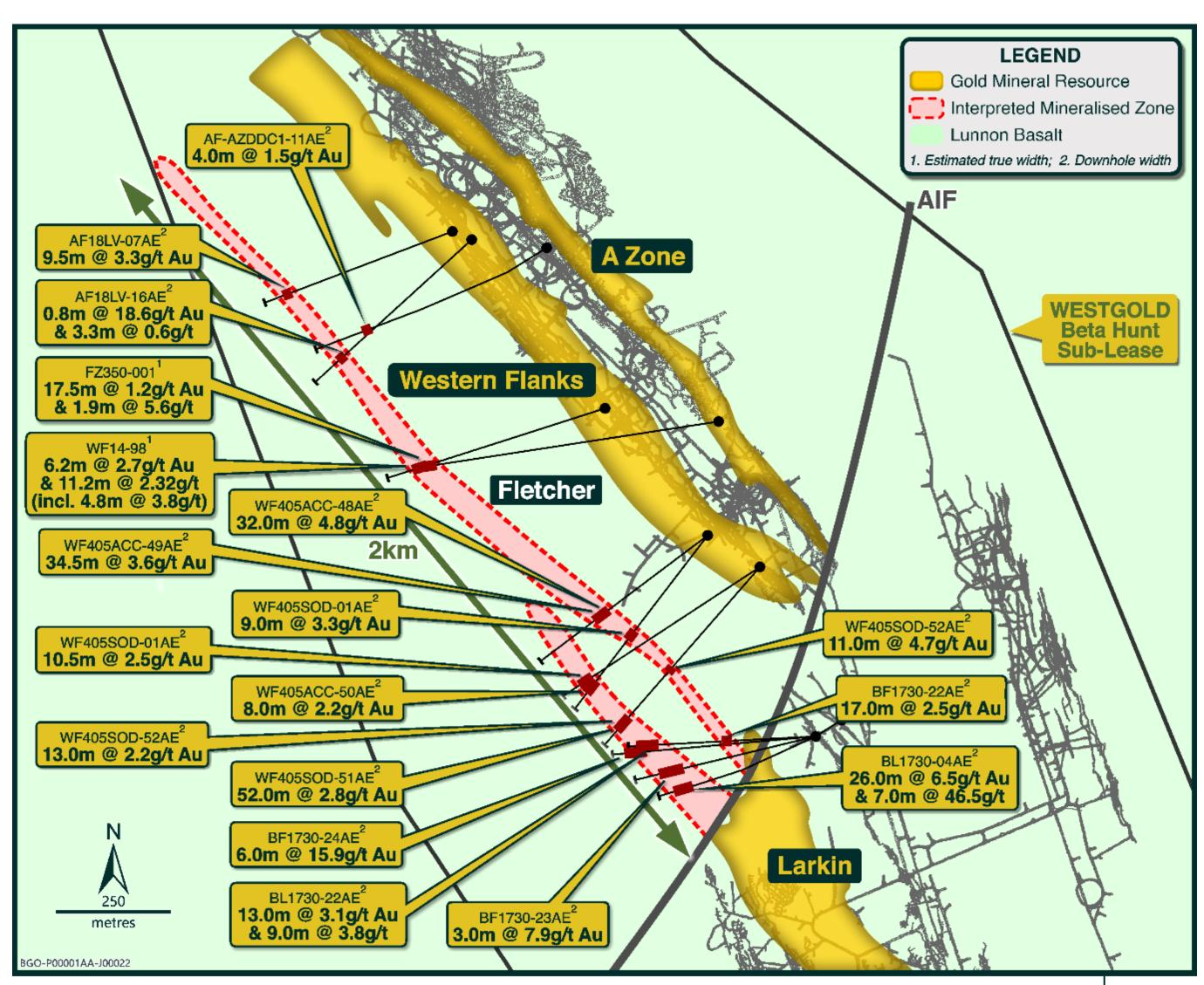
## Beta Hunt to > 2Mtpa

- A premier gold mining district with +20Moz Gold endowment
- Situated in the heart of Gold Fields' St Ives operations
- Operating nickel mine since 1970's (by WMC)
  - Acquired by Karora / RNC in 2016
- Over A\$2Bn of sunk infrastructure capital able to be leveraged
- Gold potential was known, but was largely ignored in WMC days as the focus was on the nickel endowment
- Small scale gold mining commenced in 2014
- Current production output of circa 1.6Mtpa.

## Fletcher Zone – The Next Western Flanks?

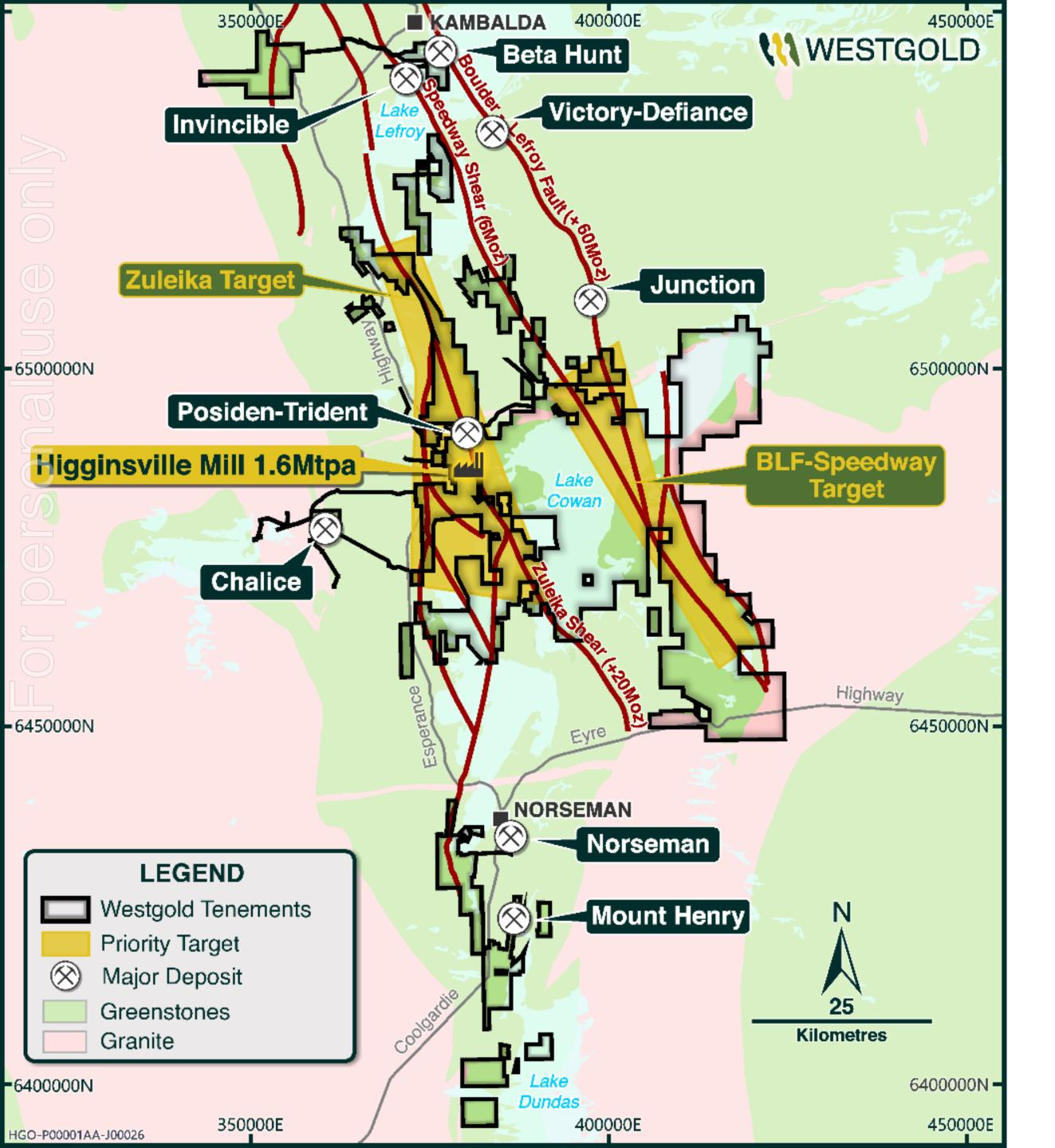


- Fletcher potential identified in 2016:
  - not advanced until 2023
- Parallel structure to the 1.6Moz Western
   Flanks same style of mineralisation
   ~300m to west
- Outstanding early drill results returned over 2km of strike<sup>1</sup>
- Fletcher Exploration Target<sup>2</sup>: 23-27Mt @
   2.1-2.5g/t Au for 1.6-2.1Moz
  - Includes Stage 1 Target (southern half of zone): 12-16Mt @ 2.1-2.5g/t Au for 0.8-1.2Moz Au
- Drilling activities accelerated:
  - with four rigs committed to resource definition drilling.



<sup>1.</sup> Refer to ASX announcement titled "Outstanding Drill Results From Fletcher Zone At Beta Hunt" – 21 August 2024.

<sup>2.</sup> Refer to ASX announcement titled "Fletcher Exploration Target" – 16 September 2024.





## Higginsville – the wild card

- Limited real exploration expenditure over the last +10 years
- WGX ~2,000km<sup>2</sup> of tenure traversed by three key structures which regionally control +80Moz Au
  - Boulder Lefroy Fault
  - Speedway Shear
  - Zuleika Shear
- Westgold accelerating exploration activities across the Zuleika and BLF-Speedway target areas.

# Higginsville Exploration Pipeline



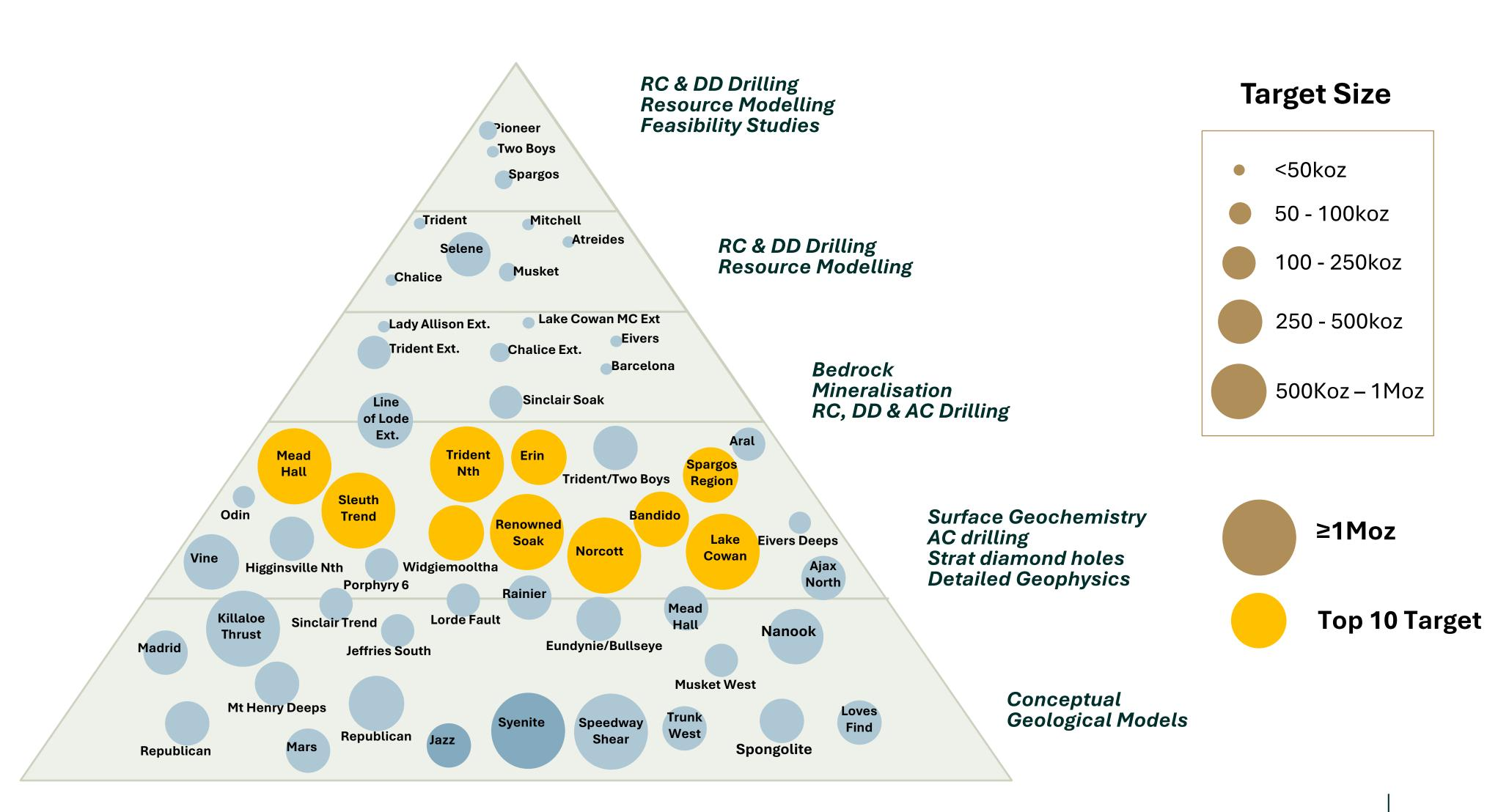


Mineral Resource Generated

Discovery

Anomaly Generated

Target Generated





# FY25 Guidance





## Post merger – production back-ended in H2 FY25

	FY25 Guidance	FY25 Q1 Actual
Production (oz)	400,000 – 420,000	77,269
AISC (A\$/oz)	2,000 – 2,300	2,422
Growth Capital (A\$M)	235	58
Exploration (A\$M)	50	14

### Production upside potential:

- Polar Star Lode at South Junction (H2, FY25)
- Third party ore purchase (Q3, FY25)
- Fletcher zone (H2, FY25)
- YoY AISC A\$/oz reduction expected with cost discipline and post-merger synergies being realised
- Increased investment in growth projects & exploration sets platform enhanced for FCF.

# WGX – The Value Proposition

Top 5 ASX / Top 10 TSX producer

Production capacity of +400,000 ozpa

Unhedged

One of Australia's largest fully unhedged gold producers

Financial Strength

Robust balance sheet with A\$250M undrawn facilities

Portfolio has scale

Established platform that can be scaled & optimised for FCF

Diversification

Operating in **two** of Australia's most abundant gold fields

Growth Potential

Enviable pipeline of organic growth opportunities





# Thank you.



## **Contact Information:**

#### **Investor Relations**

Annette Ellis Investor Relations Manager Annette.ellis@westgold.com.au +61 458 200 039

#### **Investor Relations – North America**

Rob Buchanan | CPIR Rob.Buchanan@westgold.com.au +1 416-309-0600

ASX: WGX | TSX:WGX | OTCQX: WGXRF

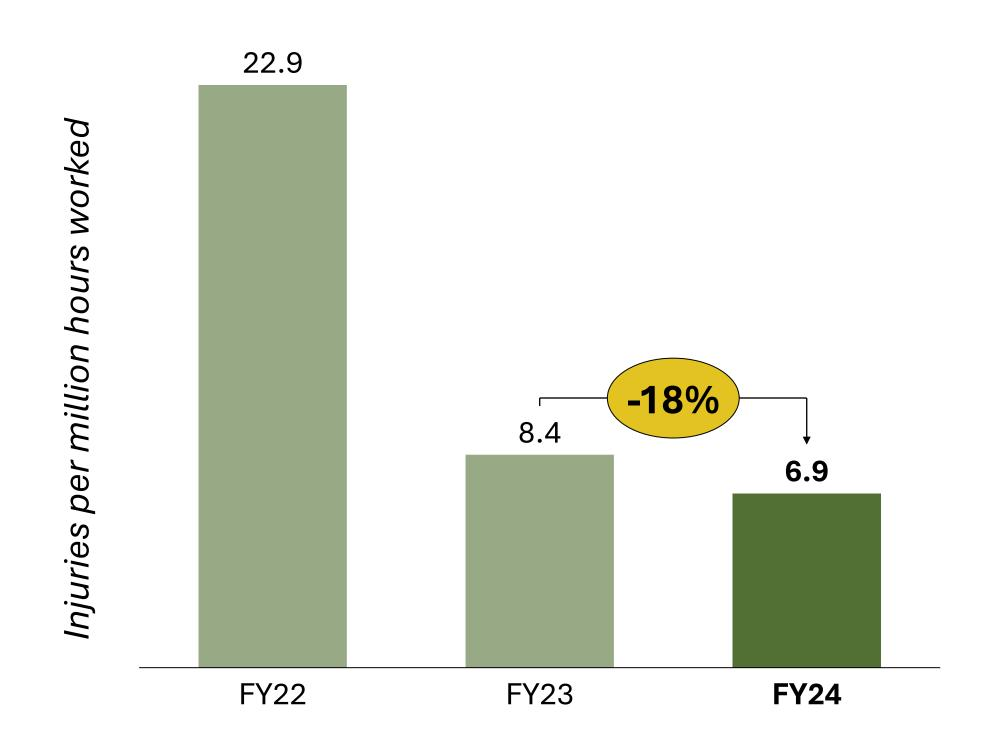
westgold.com.au

## Safety and sustainability deliver results



## Safety

- Substantial reduction (18%) in TRIFR in FY24
- Uptick in TRIFR in Q1, FY25 to 7.37 following Karora merger additional resources deployed



## Sustainability

All Murchison operating mines and mills running on hybrid power which now can:



Generate 82 MW (gas, battery & solar)



Reduce diesel consumption by 38 million litres per annum



Reduce carbon emissions by 56%



Deliver ~A\$60/oz (US\$40) in AISC savings<sup>1</sup>

# Mineral Resource Statement: Operating Mines



Murchison Gold Operations (Rounded for reporting)															
		Measured		Indicated			Measured and Indicated				Inferred			Total	
Project	Tonnes ('000s)	Grade	Ounces Au ('000s)	Tonnes ('000s)	Grade	Ounces Au ('000s)	Tonnes ('000s)	Grade	Ounces Au ('000s)	Tonnes ('000s)	Grade	Ounces Au ('000s)	Tonnes ('000s)	Grade	Ounces Au ('000s)
Big Bell UG	4,022	3.07	397	7,965	3.33	853	11,988	3.24	1,250	5,927	3.11	593	17,914	3.20	1,842
Fender UG	95	3.22	10	201	3.05	20	297	3.10	30	345	3.33	37	642	3.23	67
Great Fingall UG	0	0.00	0	1,616	5.25	273	1,616	5.25	273	883	3.51	100	2,499	4.64	372
Golden Crown UG	0	0.00	0	333	6.18	66	333	6.18	66	944	5.14	156	1,277	5.41	222
Bluebird Group UG	304	4.09	40	4,368	3.03	425	4,672	3.10	465	6,032	2.55	495	10,705	2.79	960
Starlight UG	881	4.01	114	1,973	3.44	218	2,854	3.62	332	2,588	3.13	260	5,442	3.38	592
Total	5,303	3.29	561	16,457	3.51	1,855	21,760	3.45	2,415	16,719	3.05	1,641	38,479	3.28	4,056

	Southern Goldfields Gold Operations (Rounded for reporting)														
		Measured			Indicated		Measured and Indicated				Inferred			Total	
Project	Tonnes ('000s)	Grade	Ounces Au ('000s)	Tonnes ('000s)	Grade	Ounces Au ('000s)	Tonnes ('000s)	Grade	Ounces Au ('000s)	Tonnes ('000s)	Grade	Ounces Au ('000s)	Tonnes ('000s)	Grade	Ounces Au ('000s)
Two Boys	24	1.55	1	1,141	2.32	85	1,165	2.30	86	184	2.78	16	1,349	2.37	103
Pioneer	0	0.00	0	519	2.11	35	519	2.11	35	345	1.50	17	864	1.87	52
Beta Hunt	1,142	2.79	102	16,581	2.74	1,458	17,723	2.74	1,561	12,860	2.63	1,086	30,583	2.69	2,647
Total	1,166	2.76	104	18,241	0.21	120	19,407	0.36	224	13,388	2.60	1,119	32,795	2.66	2,801

	Beta Hunt Nickel Operation (Rounded for reporting)															
		Measured			Indicated	d Measured and Indicated					Inferred			Total		
Project	Tonnes ('000s)	Ni (%)	NiT ('000s)	Tonnes ('000s)	Ni (%)	NiT ('000s)	Tonnes ('000s)	Ni (%)	NiT ('000s)	Tonnes ('000s)	Ni (%)	NiT ('000s)	Tonnes ('000s)	Ni (%)	NiT ('000s)	
Beta Hunt	0	0.0%	0	749	2.8%	21	749	2.8%	21	499	2.7%	13	1,248	2.8%	35	
Total	0	0.0%	0	749	2.8%	21	749	2.8%	21	499	2.7%	13	1,248	2.8%	35	

<sup>1.</sup> See Westgold ASX Announcement dated 16 September 2024 – Resources and Reserve Statement. See Westgold ASX Announcement dated 16 September 2024 – Resources and Reserve Statement available at <a href="https://www.asx.com.au">www.asx.com.au</a>. The Company confirms that it has since published updates to its Starlight Mineral Resource (Refer ASX Release "Starlight Mineral Resource Grows by 91%" of 13 November 2024); and its Bluebird-South Junction Mineral Resource (Refer ASX Release "Bluebird-South Junction Mineral Resource Grows to 1.4Moz" of 18 November 2024.) The Company advises that its Mineral Resource Statement as published on 16 September 2024 has not been updated to reflect the growth in the Mineral Resource Estimate for Starlight, nor for Bluebird-South Junction.

Refer to "Ore Reserves and Mineral Resources" section in slide 3 for the further information.

<sup>2.</sup> Southern Goldfields Reserves and Resources are as at 1 August 2024, corresponding to the merger completion.

# Mineral Resource Statement: Non-Operating Projects



					Murchi	son Gold Op	perations (R	lounded for	r reporting)						
		Measured			Indicated		Meas	ured and Ind	icated		Inferred			Total	
Project	Tonnes ('000s)	Grade	Ounces Au ('000s)	Tonnes ('000s)	Grade	Ounces Au ('000s)	Tonnes ('000s)	Grade	Ounces Au ('000s)	Tonnes ('000s)	Grade	Ounces Au ('000s)	Tonnes ('000s)	Grade	Ounces Au ('000s)
Big Bell District	60	2.81	5	802	2.64	68	861	2.65	73	1,848	2.94	175	2,709	2.85	248
Cuddingwarra	85	1.66	5	1,600	1.63	84	1,685	1.63	88	597	1.50	29	2,282	1.59	117
Day Dawn District	58	1.73	3	1,068	2.04	70	1,126	2.02	73	1,043	1.78	60	2,169	1.91	133
Tuckabianna	267	3.54	30	3,448	2.78	308	3,715	2.84	339	2,899	2.63	245	6,614	2.75	584
Tuckabianna Stockpiles	81	2.09	5	3,627	0.70	81	3,709	0.73	87	0	0.00	0	3,709	0.73	87
Meekatharra North	0	0.00	0	97	1.98	6	97	1.98	6	75	2.11	5	172	2.04	11
Nannine	68	2.55	6	859	2.06	57	927	2.09	62	340	2.26	25	1,267	2.14	87
Paddy's Flat	376	3.67	44	10,641	1.65	564	11,017	1.72	608	2,574	1.93	160	13,591	1.76	768
Reedy's	430	3.77	52	3,225	2.58	267	3,656	2.72	319	9,191	2.54	750	12,846	2.59	1,069
Yaloginda District	53	2.59	4	4,128	1.47	195	4,181	1.49	200	5,879	1.40	265	10,060	1.44	464
Bluebird Stockpiles	350	1.34	15	0	0.00	0	350	1.34	15	0	0.00	0	350	1.34	15
Fortnum District	332	2.67	28	2,951	2.08	197	3,282	2.14	226	618	1.88	37	3,900	2.10	263
Horseshoe	0	0.00	0	1,266	2.09	85	1,266	2.09	85	183	1.43	8	1,449	2.01	93
Peak Hill	0	0.00	0	7,547	1.55	376	7,547	1.55	376	1,838	1.78	105	9,385	1.60	481
FGO Stockpiles	723	0.95	22	481	0.69	11	1,204	0.85	33	16	0.54	0	1,220	0.84	33
Total	2,884	2.39	221	41,741	1.77	2,370	44,625	1.81	2,591	27,100	2.14	1,864	71,724	1.93	4,455

					Southern G	oldfields Go	ld Operatio	ns (Round	ed for report	ing)					
		Measured			Indicated		Measured and Indicated			Inferred			Total		
Project	Tonnes ('000s)	Grade	Ounces Au ('000s)	Tonnes ('000s)	Grade	Ounces Au ('000s)	Tonnes ('000s)	Grade	Ounces Au ('000s)	Tonnes ('000s)	Grade	Ounces Au ('000s)	Tonnes ('000s)	Grade	Ounces Au ('000s)
HGO Central	931	2.94	88	2,442	2.74	215	3,373	2.80	303	1,519	2.91	142	4,892	2.83	445
HGO Greater	466	3.00	45	2,799	2.79	251	3,265	2.82	296	1,999	2.39	154	5,264	2.66	450
Mt Henry	11,042	1.19	424	10,172	1.16	378	21,214	1.18	802	2,565	1.28	106	23,779	1.19	907
HGO Stockpiles	373	0.40	5	1,568	0.76	38	1,940	0.69	43	0	0.00	0	1,940	0.69	43
BHO Stockpiles	47	2.09	3	0	0.00	0	47	2.09	3	0	0.00	0	47	2.09	3
Total	12,859	1.37	565	16,981	1.62	882	29,840	1.51	1,447	6,083	2.05	402	35,923	1.60	1,849

<sup>1.</sup> See Westgold ASX Announcement dated 16 September 2024 – Resources and Reserve Statement. The Company confirms that it is not aware of any new information or data that materially affects the information included in that announcement and that all material assumptions and technical parameters underpinning the Mineral Resource and Ore Reserve estimates in that announcement continue to apply and have not materially changed. Refer to "Ore Reserves and Mineral Resources" section in slide 3 for the further information.

<sup>2.</sup> Southern Goldfields Reserves and Resources are as at 1 August 2024, corresponding to the merger completion.

## Ore Reserves Statement: Operating Mines



			Murchison	Gold Operations (F	Rounded for rep	porting)			
		Proven			Probable			Total	
Project	Tonnes ('000s)	Grade	Ounces Au ('000s)	Tonnes ('000s)	Grade	Ounces Au ('000s)	Tonnes ('000s)	Grade	Ounces Au ('000s)
Big Bell UG	9,808	1.48	467	4,898	3.10	489	14,706	2.02	956
Fender UG	81	2.58	7	147	2.68	13	228	2.65	19
Great Fingall UG	0	0.00	0	1,895	4.20	256	1,895	4.20	256
Golden Crown UG	0	0.00	0	230	4.52	33	230	4.52	33
Bluebird Group UG	75	3.91	9	2,967	2.81	268	3,041	2.83	277
Starlight UG	676	2.56	56	972	2.36	74	1,647	2.44	129
Total	10,640	1.58	539	11,107	3.17	1,132	21,747	2.39	1,671

			Southern Goldf	ields Gold Operatio	ons (Rounded f	or reporting)				
		Proven			Probable		Total			
Project	Tonnes ('000s)	Grade	Ounces Au ('000s)	Tonnes ('000s)	Grade	Ounces Au ('000s)	Tonnes ('000s)	Grade	Ounces Au ('000s)	
Two Boys	0	0.00	0	0	0.00	0	0	0.00	0	
Pioneer	0	0.00	0	135	2.30	10	135	2.30	10	
Beta Hunt	304	2.69	26	5,940	2.70	516	6,244	2.70	542	
Total	304	2.69	26	6,075	2.69	526	6,379	2.69	552	

<sup>1.</sup> See Westgold ASX Announcement 16 September 2024 – Resources and Reserve Statement. The Company confirms that it is not aware of any new information or data that materially affects the information included in that announcement and that all material assumptions and technical parameters underpinning the Mineral Resource and Ore Reserve estimates in that announcement continue to apply and have not materially changed. Refer to "Ore Reserves and Mineral Resources" section in slide 3 for the further information.

<sup>2.</sup> Southern Goldfields Reserves and Resources are as at 1 August 2024, corresponding to the merger completion.

# Ore Reserves Statement: Non-Operating Projects



			Murchison	<b>Gold Operations (F</b>	Rounded for re	porting)			
		Proven			Probable			Total	
Project	Tonnes ('000s)	Grade	Ounces Au ('000s)	Tonnes ('000s)	Grade	Ounces Au ('000s)	Tonnes ('000s)	Grade	Ounces Au ('000s)
Big Bell District	0	0.00	0	59	2.98	6	59	2.98	6
Cuddingwarra	0	0.00	0	98	1.77	6	98	1.77	6
Day Dawn District	0	0.00	0	0	0.00	0	0	0.00	0
Tuckabianna	0	0.00	0	683	3.00	66	683	3.00	66
Tuckabianna Stockpiles	81	2.09	5	3,627	0.70	81	3,709	0.73	87
Meekatharra North	0	0.00	0	0	0.00	0	0	0.00	0
Nannine	0	0.00	0	262	1.93	16	262	1.93	16
Paddy's Flat	48	4.10	6	435	3.86	54	483	3.88	60
Reedy's	57	3.35	6	398	3.42	44	455	3.41	50
Yaloginda District	0	0.00	0	0	0.00	0	0	0.00	0
Bluebird Stockpiles	350	1.34	15	0	0.00	0	350	1.34	15
Fortnum District	0	0.00	0	429	1.85	26	429	1.85	26
Horseshoe	0	0.00	0	357	2.18	25	357	2.18	25
Peak Hill	0	0.00	0	0	0.00	0	0	0.00	0
FGO Stockpiles	723	0.95	22	481	0.69	11	1,204	0.85	33
Total	1,260	1.36	55	6,828	1.52	334	8,088	1.50	389

			Southern Goldfi	ields Gold Operatio	ns (Rounded fo	or reporting)				
		Proven			Probable		Total			
Project	Tonnes ('000s)	Grade	Ounces Au ('000s)	Tonnes ('000s)	Grade	Ounces Au ('000s)	Tonnes ('000s)	Grade	Ounces Au ('000s)	
HGO Central District	132	2.20	9	512	3.02	50	644	2.85	59	
HGO Greater	288	2.28	21	1,303	3.00	126	1,591	2.87	147	
Mt Henry	7,208	1.30	301	3,622	1.37	160	10,830	1.32	461	
HGO Stockpiles	298	0.80	8	569	0.80	15	867	0.80	22	
BHO Stockpiles	47	2.09	3	0	0.00	0	47	2.09	3	
Total	7,973	1.34	342	6,006	1.81	349	13,979	1.54	692	

<sup>1.</sup> See Westgold ASX Announcement 16 September 2024 – Resources and Reserve Statement. The Company confirms that it is not aware of any new information or data that materially affects the information included in that announcement and that all material assumptions and technical parameters underpinning the Mineral Resource and Ore Reserve estimates in that announcement continue to apply and have not materially changed. Refer to "Ore Reserves and Mineral Resources" section in slide 3 for the further information.

<sup>2.</sup> Southern Goldfields Reserves and Resources are as at 1 August 2024, corresponding to the merger completion.